

Corporate Presentation

Mar 2019

www.geelyauto.com.hk



Sales Performance

Feb. 2019

Overall: Domestic: Exports:

241,945 units -9% YoY 230,084 units -13% YoY 11,861 units +651% YoY

<u>NEEVs</u> 15,218 units +1244%

Sedans(New Emgrand+Vision+Emgrand GL+Kingkong+Borui+Binrui+03)

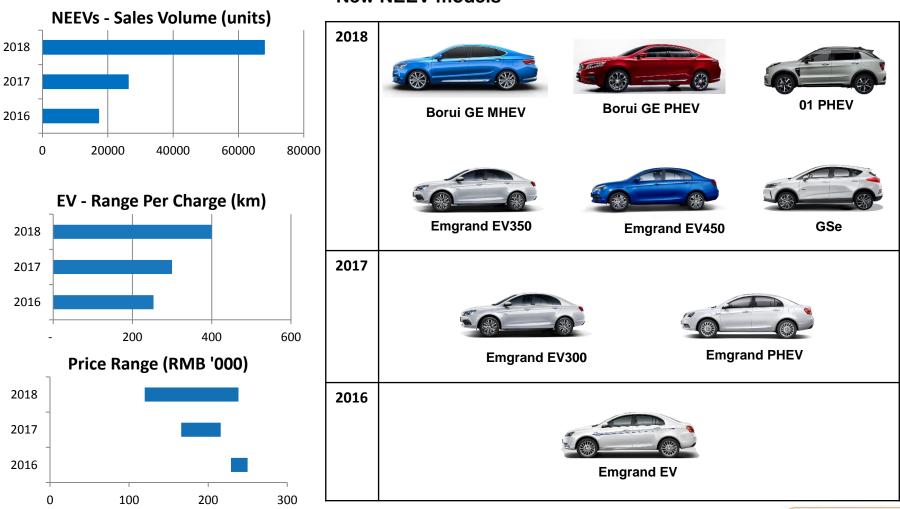
95,545 units -14% YoY

SUVs (Vision SUV+Boyue+X1+X3+S1+Emgrand GS+Binyue+01+02) 131,182 units -14% YoY





New Energy and Electrified Vehicles



New NEEV models



2.00%

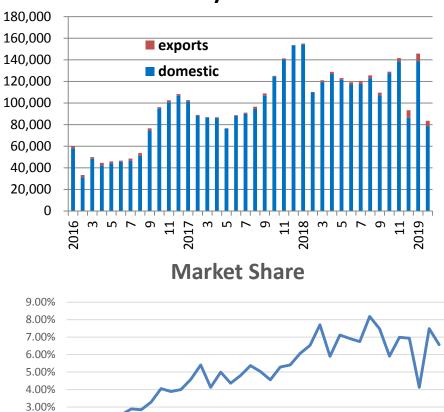
1.00%

0.00%

2016

 \sim

Sales Performance



2017

Ω

9 11 2018

с ц

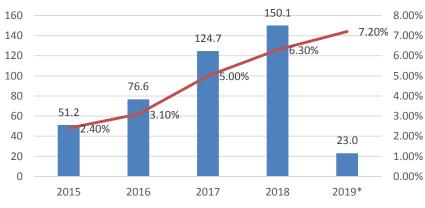
9

Monthly Sales Volume

140% 120% 100% 80% 60% 40% 20% 0% 2016 2018 A 2 3 ი 2017 თ 7 З S σ 2 3 ດ 7 -20% -40%

Domestic Sales Volume (3MMA+/-%)

Yearly Sales Vol & Market Share



*End to Feb

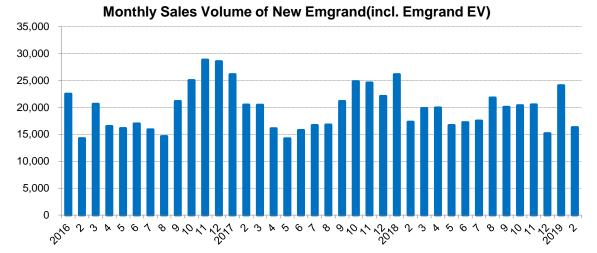
2019

9 11

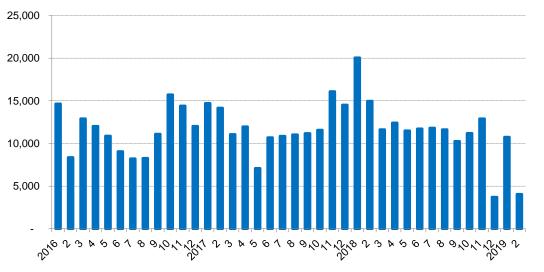
New Emgrand & Vision



GEELY



Monthly Sales Volume of Vision



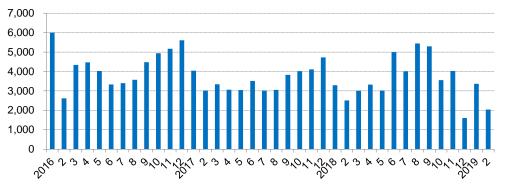


Borui GE



GEELY

Monthly Sales Volume of Borui(incl. Borui GE)



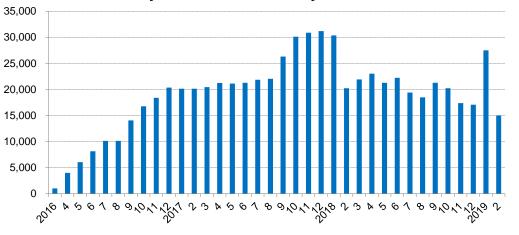
Powertrain:	1.5TD+48V BSG +7DCT	
	1.5TD+EV Motor+7DCT	
Dimension:	4986/1861/1513	
Wheelbase:	2870	
Power:	142kw/192kw	
Max. Torque:	300/425 N.m/rpm	
MSRP:	RMB 136,800-199,800	
Fuel consumption :	5.8L/100km 1.6L/100km	







Monthly Sales Volume of Boyue



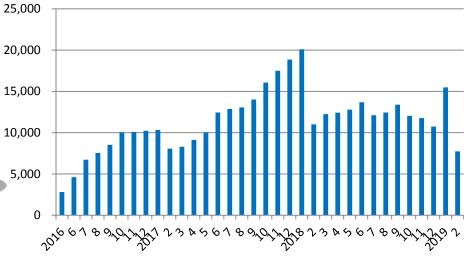
1.8T, 2.0L
6MT, 6AT
4519/1831/1694
2670
135Kw (1.8T)
285/1500-4000
N.m/rpm(1.8T)
RMB98,800-159,800



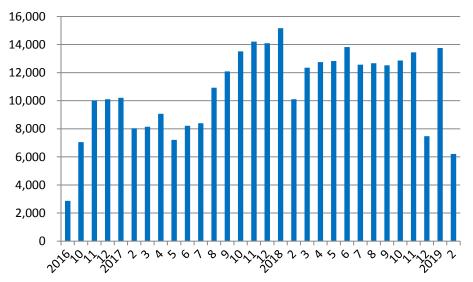
Emgrand GS & GL

Monthly Sales Volume of Emgrand GS(incl. GSe)





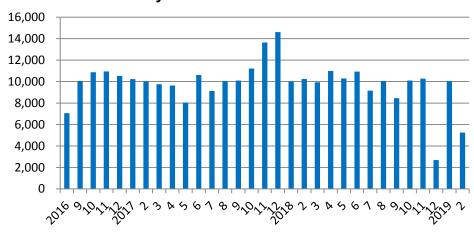
Monthly Sales Volume of Emgrand GL





Vision SUV





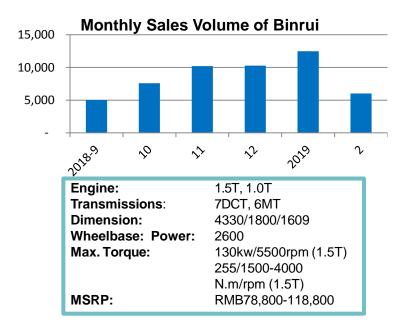
Monthly Sales Volume of Vision SUV

Engine:	1.3T, 1.8L
Transmissions:	CVT, 5MT
Dimension:	4500/1834/1707
Wheelbase:	2661
Power:	98kw/5500rpm (1.3T)
Max. Torque:	185/2000-4500N.m/rpm
MSRP:	RMB74,900-101,900



New Model – Binrui & Binyue







Monthly Sales Volume of Binyue 20000 15000 10000 5000 0 2019 11 12 2 1.4T, 1.0T Engine: Transmissions: 6DCT,CVT,6AT,6MT 4680/1785/1460 Dimension: 2670 Wheelbase: Power: 98kw/5200rpm (1.4T) Max. Torque: 215/2000-4000 N.m/rpm (1.4T) MSRP: RMB79,800-110,800

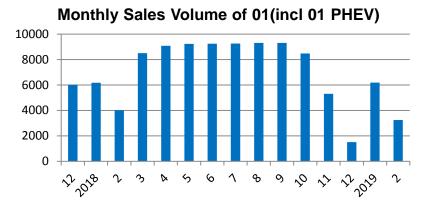
LYNK & CO

 JV with 5:3:2 share holding structure of the listed group, Volvo Car and the parent group

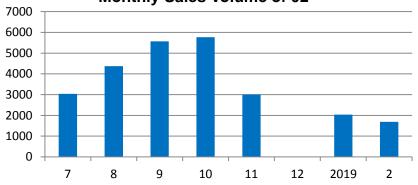
- Supplement current market coverage by Geely (mass) and Volvo brands (premium), targeting at global high-end market segment
- Supported by new vehicle models developed from CMA
- 260 stores in China by end 2018
- 2020 in Europe, followed by USA; 10 new models by 2020
- Lynk & Co recorded 19,864 unit sales in 2019.

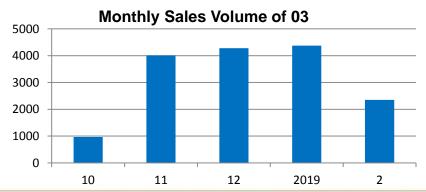


LYNK & CO















12

New Products

2019 New Model Outlook
2 MPVs
A sport SUV
An A0 SUV
A Pure EV sedan
A New model of LYNK & CO





New-Vehicle Quality



J.D.Power

2018 China Initial Quality Study[™] (IQS)#

Brand	PP100	Overall Rank	Sector Rank*
Lynk&Co	92	3	1
Mass Market Average	107		
Luxury Average	89		

based on responses from 33,404 vehicle owners who purchased their cars between June 2017 and May 2018. The study includes 285 passenger vehicle models and 77 different brands in 71 major cities across China.

* ranking amongst Chinese brands

Source: J.D.Power 2018 China Initial Quality StudySM (IQS)

Geely GKUI

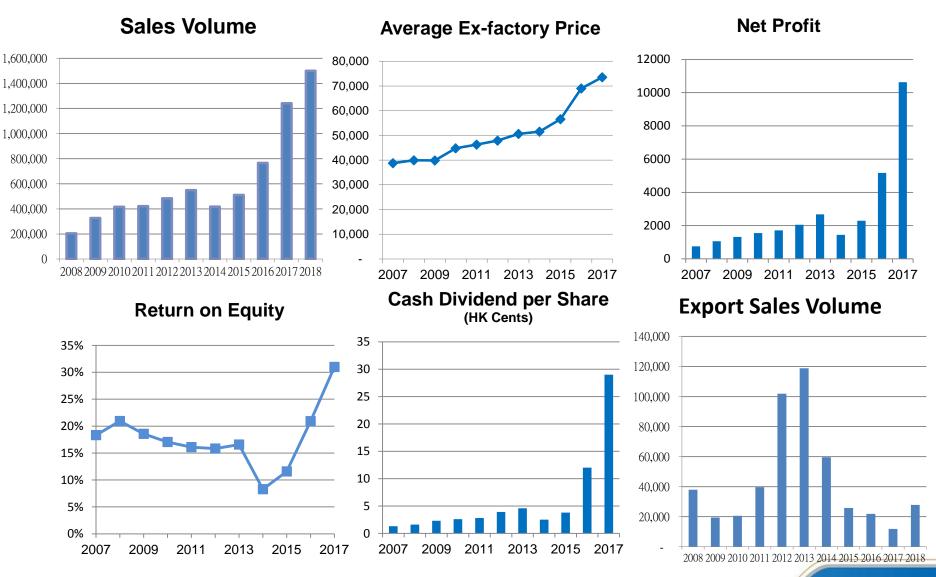
• GKUI smart ecosystem comprises:

- ✓ The cloud storage
- A desktop similar to your phone
- ✓ A driver unique ID, safe and reliable
- ✓ The App ecosystem
- Powerful Speech recognition
- Fast interactive, timely system update
- First installed in 2018 Boyue, and later in all the models





Financial Performance



Auto Finance Joint Venture



- Located in Shanghai
- Registered capital RMB 2B
- Commenced operation in Sep 2015
- Wholesales financing solutions to dealers
- Retail financing solutions to endcustomers
- Focusing on Tier-1 & -2 cities initially
- Supporting Geely, Lynk & Co and Volvo Car brands
- Progressively covering the whole China market
- 1H2018 net profit RMB91m



Strategy

Products:	 Platform and modular architecture; Focus on powertrain technology; In-house international design capabilities; Joint product architecture with Volvo Car; Focus on EV, PHEV & MHEV to speed up new energy product offerings; Strategic alliance to upgrade technologies
Services:	 More than 940 dealers and 130 LYNK & CO dealers in China; 24 sales agents, 297 sales and service outlets in 24 oversea countries; Vehicle finance JV with BNP Paribas Personal Finance
Branding:	 "Geely" brand for mass market; "Lynk&Co" brand for upper market



Geely Automobile in Figures

Year started:	1998	
Total workforce:	47,500 (on Jun. 30 th , 2018)	
Manufacturing facilities:	9 plants in China + 1 JV plant in Belarus	
Products:	10 major models under 5 platforms	
Distribution network:	More than 940 Geely dealers , And 130 LYNK & CO dealers in China	
2018 1H sales volume:	766,630 units	
2018 1H revenues:	US\$7.9 billion	
Market Capitalization:	US\$12.9 billion (on Jan 7 th , 2019)	

Important Notice

GEELY

The information contained herein is meant for presentation purposes only and may not be used and relied upon by any other party. It is not to be taken in substitution for the exercise of judgement. You shall be solely responsible for making your own independent investigation of the merits of the discussions mentioned in this presentation. Geely Automobile Holdings Limited does not make any representations, warranty or guarantee as to the accuracy, completeness or correctness of the contents contained herein. The reproduction and/or dissemination of the contents herein is prohibited without our prior approval. Geely Automobile Holdings Limited and its officers, directors and employees accept no liability whatsoever for any direct or consequential loss howsoever arising from any use of this presentation or further communication given in relation to this presentation or its contents or otherwise arising in connection therewith.

Note: Sources of all data contained in this presentation are from Geely Automobile HoldingsLtd., except specified otherwise.