

吉利芝車控股有限公司

GEELYAUTOMOBILE HOLDINGS LIMITED

Corporate Presentation

Jul 2019

Sales Performance

1st Half 2019

Overall: 651,680 units -15% YoY

Domestic: 613,061 units -19% YoY

Exports: 38,619 units +344% YoY

NEEV: 57,600 units +301% YoY

Sedans(New Emgrand+Vision+Emgrand GL+Kingkong+Borui+Binrui+03)

271,351 units -14% **YoY**

SUVs (Vision SUV+Boyue+X1+X3+S1+Emgrand GS+Binyue+01+02)

365,390 units -19% YoY

MPV(Jiaji)

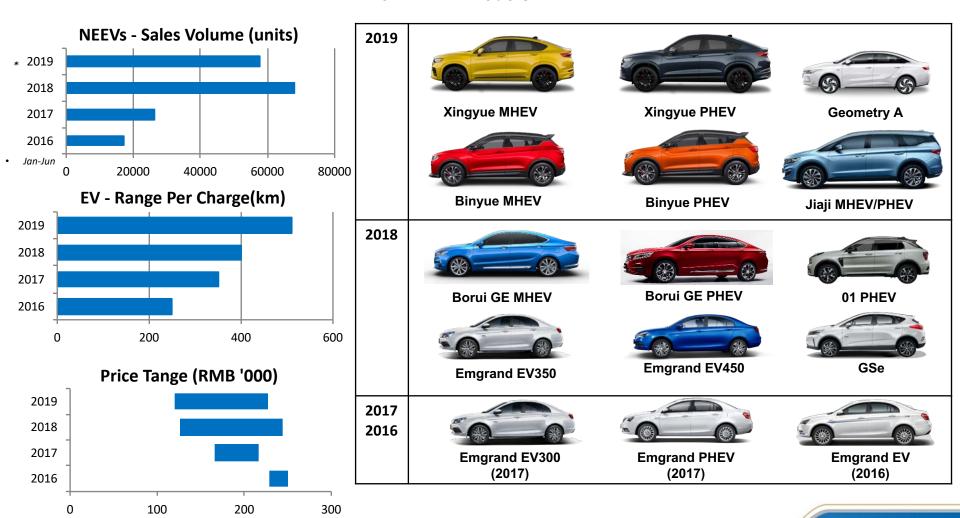
14,939 units



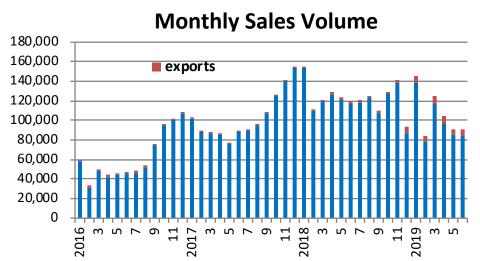


New Energy and Electrified Vehicles

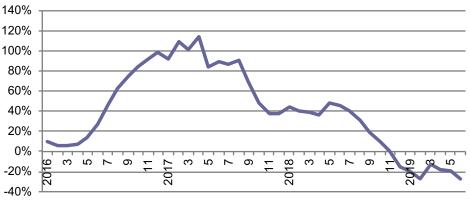
New NEEV models



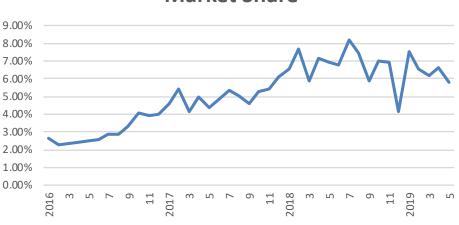
Sales Performance



Domestic Sales Volume (3MMA+/-%)



Market Share



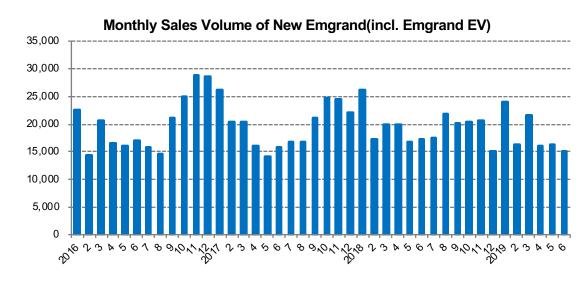
Yearly Sales Vol & Market Share



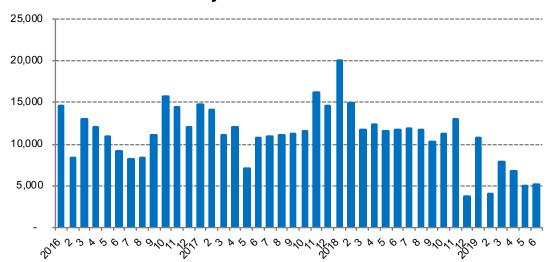


New Emgrand & Vision





Monthly Sales Volume of Vision

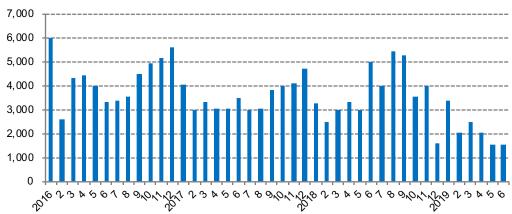




Borui GE



Monthly Sales Volume of Borui(incl. Borui GE)



Powertrain: 1.5TD+48V BSG +7DCT

1.5TD+EV Motor+7DCT

Dimension: 4986/1861/1513

Wheelbase: 2870

Power: 142kw/192kw

Max. Torque: 300/425 N.m/rpm

MSRP: RMB 136,800-199,800

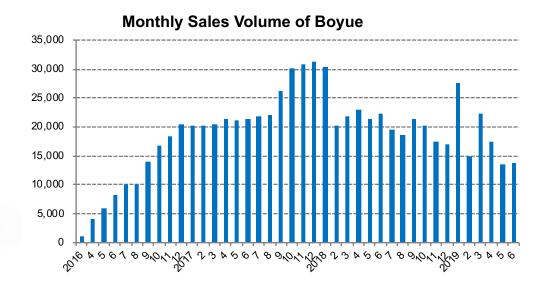
Fuel consumption: 5.8L/100km 1.6L/100km





Boyue





Engine: 1.8T, 2.0L **Transmissions**: 6MT, 6AT

Dimension: 4519/1831/1694

Wheelbase: 2670

Power: 135Kw (1.8T) **Max. Torque:** 285/1500-4000

N.m/rpm(1.8T)

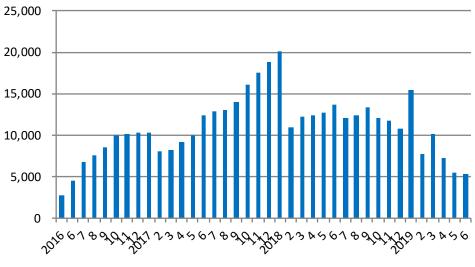
MSRP: RMB98,800-159,800



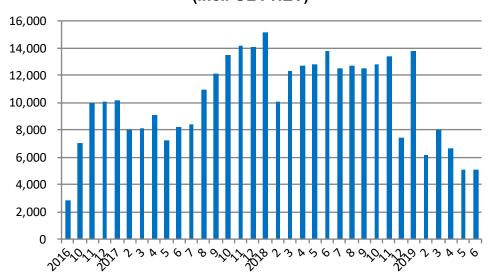
Emgrand GS & GL

Monthly Sales Volume of Emgrand GS(incl. GSe)





Monthly Sales Volume of Emgrand GL (incl. GL PHEV)

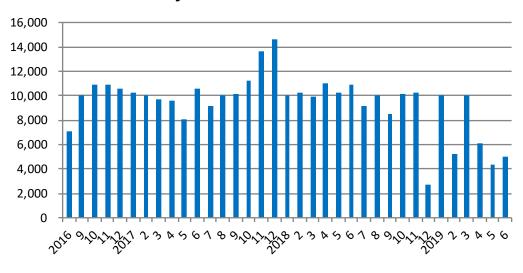




Vision SUV

Monthly Sales Volume of Vision SUV





Engine: 1.3T, 1.8L **Transmissions**: CVT, 5MT

Dimension: 4500/1834/1707

Wheelbase: 2661

 Power:
 98kw/5500rpm (1.3T)

 Max. Torque:
 185/2000-4500N.m/rpm

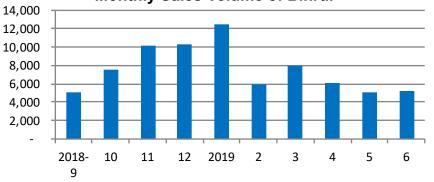
 MSRP:
 RMB74,900-101,900



New Model – Binrui & Binyue







 Engine:
 1.5T, 1.0T

 Transmissions:
 7DCT, 6MT

 Dimension:
 4330/1800/1609

Wheelbase: Power: 2600

Max. Torque: 130kw/5500rpm (1.5T)

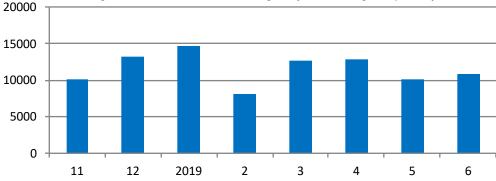
255/1500-4000

N.m/rpm (1.5T)

MSRP: RMB78,800-118,800



Monthly Sales Volume of Binyue(incl. Binyue phev)



Engine: 1.4T, 1.0T

Transmissions: 6DCT,CVT,6AT,6MT

Dimension: 4680/1785/1460

Wheelbase: Power: 2670

Max. Torque: 98kw/5200rpm (1.4T)

215/2000-4000 N.m/rpm (1.4T)

MSRP: RMB79,800-110,800

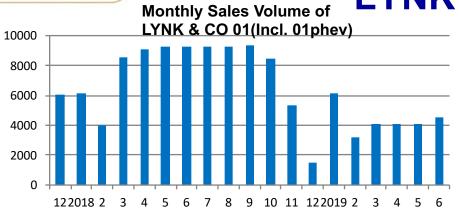
LYNK & CO

- JV with 5:3:2 shareholding structure between the company, Volvo Car and the Zhejiang Geely holding group
- Supplement current market coverage by Geely (mass) and Volvo brands (premium), targeting at global high-end market segment
- Supported by new vehicle models developed from CMA
- 239 stores in China by end 2018
- 2020 in Europe, followed by USA; 10 new models by 2020
- Lynk & Co recorded 55,877 unit sales volume in the first half of 2019(+21% YoY).



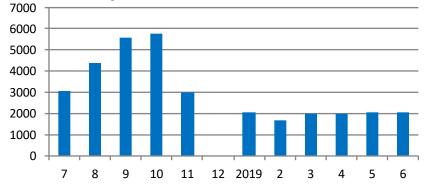
GEELY

LYNK & CO



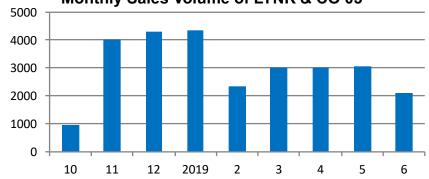








Monthly Sales Volume of LYNK & CO 03





03



New Products in 2019

2 MPVs
A Sport SUV
An A0 SUV
A Pure EV Sedan
A New Model under LYNK & CO







New-Vehicle Quality



J.D.Power 2018 China Initial Quality StudySM (IQS)#

Brand	PP100	Overall Rank	Sector Rank*
Lynk&Co	92	3	1
Mass Market Average	107		
Luxury Average	89		

based on responses from 33,404 vehicle owners who purchased their cars between June 2017 and May 2018. The study includes 285 passenger vehicle models and 77 different brands in 71 major cities across China.

Source: J.D.Power 2018 China Initial Quality StudySM (IQS)

^{*} ranking amongst Chinese brands

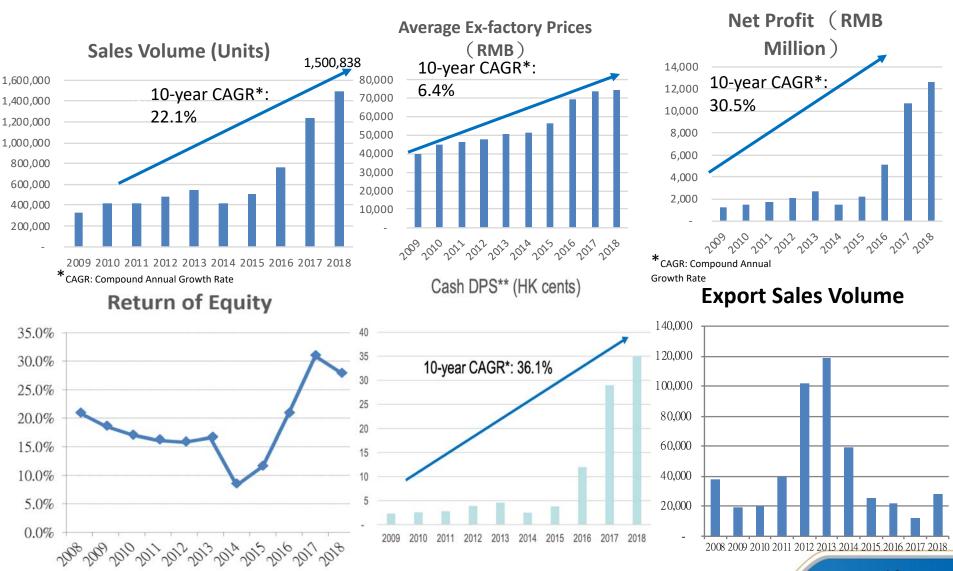
Geely GKUI

- GKUI smart ecosystem comprises:
 - ✓ The cloud storage
 - A desktop similar to your phone
 - ✓ A driver unique ID, safe and reliable
 - ✓ App-based ecosystem
- Powerful Speech recognition
- Fast interactive, timely system update
- First installed in 2018 Boyue, and later in all other models





Financial Performance



** DPS: Dividend Per Share

16

Auto Finance Joint Venture



- Registered capital RMB 4 Billion
- Commenced operation in Sep 2015
- Wholesales financing solutions to dealers
- Retail financing solutions to endcustomers
- Focusing on Tier-1 & -2 cities initially
- Supporting Geely, Lynk & Co and Volvo Car brands
- Progressively covering the whole China market
- 2018 net profit RMB 217M



Strategy

Products:	 Platform and modular architecture; Focus on powertrain technology; In-house international design capabilities; Joint product architecture with Volvo Car; Focus on EV, PHEV & MHEV to speed up new energy product offerings; Strategic alliance to upgrade technologies
Services:	 978 dealers and 239 LYNK & CO dealers in China; 24 sales agents, 336 sales and service outlets in 24 oversea countries; Vehicle finance JV with BNP Paribas Personal Finance
Branding:	 "Geely" brand for mass market; "Lynk&Co" brand for upper market; "Geometry" brand for BEV market



Geely Automobile in Figures

Year started:	1998	
Total workforce:	52,400 (on Dec. 31st, 2018)	
Manufacturing facilities:	9 plants in China + 1 JV plant in Belarus	
Products:	17 major models under 4 platforms & 2 modular architecture	
Distribution network:	More than 978 Geely dealers, And 239 LYNK & CO dealers in China	
2018 Sales Volume:	1,500,838 units	
2018 Revenues:	US\$15.5 billion	
Market Capitalization:	US\$14.1 billion (on Jul 8th, 2019)	

Important Notice

The information contained herein is meant for presentation purposes only and may not be used and relied upon by any other party. It is not to be taken in substitution for the exercise of judgement. You shall be solely responsible for making your own independent investigation of the merits of the discussions mentioned in this presentation. Geely Automobile Holdings Limited does not make any representations, warranty or guarantee as to the accuracy, completeness or correctness of the contents contained herein. The reproduction and/or dissemination of the contents herein is prohibited without our prior approval. Geely Automobile Holdings Limited and its officers, directors and employees accept no liability whatsoever for any direct or consequential loss howsoever arising from any use of this presentation or further communication given in relation to this presentation or its contents or otherwise arising in connection therewith.

Note: Sources of all data contained in this presentation are from Geely Automobile Holdings Ltd., except specified otherwise.